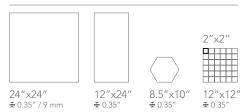
ATTITUDE

COLORED BODY PORCELAIN TILE - Rectified Monocaliber

LIGHT WHITE



Available sizes



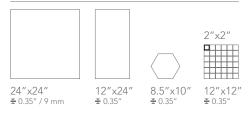
Color shading



WARM SAND



Available sizes



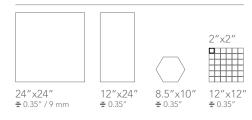
Color shading



SIMPLY GREY



Available sizes



Color shading

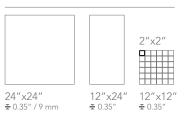


CALM BROWN



Available sizes

\$20%



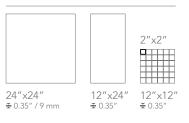
Color shading



\$20% **DARK GREY**



Available sizes



Color shading



The colour of tiles printed in this catalogue may differ from actual tiles. Tile color reproductions in this catalogue are representative only. Slight tone and shade variations are inherent in porcelain tiles. Before selecting a colour, we recommend that you contact your local representative, who will provide you with a sample piece of the requested tile.

This porcelain tile product is manufactured with a V1 shade variation. Remember that the amount of colour as well as the texture of each piece may vary from tile to tile. Inspect the product immediately upon delivery and select tiles from many boxes during installation to minimize and blend any possible colour difference.

Color Shading



SLIGHT VARIATION



SUBSTANTIAL VARIATION











Fabric • 8.5"x10"

Unrectified







8.5"x10" \$\times 0.35" / 9 mm

Matching with

Light Warm Calm White Sand Brown

COLORED BODY PORCELAIN TILE - Rectified Monocaliber




Geometric Deco Warm 24"x24"

Flower Deco Warm

12"x24"

Matching with





Geometric Deco Cold 24"x24"

Matching with



Flower Deco Cold 12"x24"



MOSAICS



Light White Mosaic A 2"x2" 12"x12"



Warm Sand Mosaic A 2"x2" 12"x12"



Simply Grey Mosaic A 2"x2" 12"x12"



Calm Brown Dark Grey Mosaic A 2"x2" Mosaic A 2"x2" 12"x12" 12"x12"





COLORED BODY PORCELAIN TILE - Rectified Monocaliber

	COVE BASE	BULLNOSE
	6"x12"	3"x24"
LIGHT WHITE	•	•
WARM SAND	•	•
SIMPLY GREY	•	•
CALM BROWN	•	•
DARK GREY	•	•



RECOMMENDED USE

Attitude is recommended for indoor floors, walls, countertops, and outdoor walls in commercial and residential application. The use of Attitude is not recommended for outdoor application or horizontal exterior surfaces. Landmark recommends an offset no greater than 30%, If a staggered pattern is required for tiles of 20" inches or longer.

CARE AND MAINTENANCE

Do not apply any wax or sealer to the product after installation. Regular cleaning is the best way to keep Attitude tiles looking good. Use clean, hot water (add household cleaner for more aggressive cleaning). Rinse thoroughly and dry with a soft cloth to prevent water spots. Please visit **lcusa.com**. For further information regarding the care and maintenance of Landmark products.

WARRANTY

Landmark guarantees that its products will meet or exceed the performance specifications set out in ANSI A137.1- 2012 and in the performance specifications section of the Landmark general catalogue. For more information, please visit our website at **Icusa.com**.

