





"Precious" is gathering of porcelain tile collections that interpret precious and elegant materials. Prestigious, pure, enchanting, the surface meets contemporary and classic architectures exalting their style and elegance. The decorative power of the graphics and colors ensures impressive results for breathtaking projects.

A new landmark in the ceramic industry

Landmark ceramics is an American company, based in Tennessee that has set out to research, manufacture and sell top quality porcelain ceramics in North America, taking advantage of the proven experience of the Gruppo Concorde, an international leader in the sector. Technological innovation, market presence, attention to detail, the welfare of people and the environment, efficient service and a thorough product range make Landmark a new benchmark in the North American market for those who are looking for a reliable partner for any building and architecture project using US Made top quality porcelain tiles.

CHARNELUX PURE WONDER

Beautiful shiny marble-effect provides an elegant design with very exclusive colors and veining, enhanced still further with the highly shine finish that distinguishes this porcelain stoneware collection. Floors and walls give rooms a timeless luxury that today's designers can adapt exactly as they wish.

FARN MORE ABOU





LIVE IN STEP W | T | H | T | H | E | T | M | E | S

his contemporary style uses
the timeless appeal of marble
to confer elegance and exclusivity.
Charme Lux floors and walls emphasize
the elegance of the space with refined
color combinations, producing
an exciting, up-to-date and chic
atmosphere full of surprises.

PROJECT

FLOOR DESIGN
Calacatta Gold - 23.23"x23.23"
Frappuccino Border - 1.88"x23.23"
Frappuccino Dot - 1.88"x1.88"
WALL DESIGN
Calacatta Gold - 11.61"x23.23"

WALL DESIGN
Calacatta Gold - 11.61"x23.23"
Frappuccino - 11.61"x23.23"





FLOOR DESIGN Calacatta Gold - 23.23"x23.23" Frappuccino Border - 1.88"x23.23" Frappuccino Dot - 1.88"x1.88" WALL DESIGN Frappuccino - 11.61"x23.23"

NATURAL



OASIS

OF WELL-BEING





The range of Charme
Lux decorative elements
enhances the graphic play
of the veining,
offering appealing
design combinations.

PROJECT

FLOOR DESIGN
Calacatta Gold - 23.23"x23.23"
Calacatta Gold Mosaic A - 11.61"x11.61"
Frappuccino Mosaic D - 11.61"x11.61"
Frappuccino Border - 1.88"x23.23"
Frappuccino Dot - 1.88"x1.88"
WALL DESIGN
Calacatta Gold - 11.61"x23.23"
Calacatta Gold Mosaic A - 11.61"x11.61"
Frappuccino - 11.61"x23.23"

Frappuccino Mosaic A - 11.61"x11.61"





FLOOR DESIGN Calacatta Gold - 23.23"x23.23"

Calacatta Gold Mosaic A - 11.61"x11.61"

Frappuccino Mosaic D- 11.61"x11.61" Frappuccino Border - 1.88"x23.23"

Frappuccino Dot - 1.88"x1.88"

WALL DESIGN

Calacatta Gold - 11.61"x23.23" Frappuccino - 11.61"x23.23"


Frappuccino Mosaic A - 11.61"x11.61"



The marble effect in different colors and sizes offers interesting design solutions to enhance the room.

THERMAL

ATMOSPHERE





LUXURY, GOOD TASTE REFINEMENT



paces offer an experience of luxury to its surroundings.
The boundless, natural and brilliant appeal of Charme Lux surfaces enhances a refined lifestyle full of good taste and provides prestigious solutions to contemporary design.

PROJECT

FLOOR DESIGN

Veined Statuario, Graphite Dark - 23.23"x23.23" Veined Statuario Mosaic D - 11.61"x11.61"

WALL DESIGN

Veined Statuario, Graphite Dark - 11.61"x23.23"


COUNTER SHOP

Veined Statuario - 11.61"x23.23"





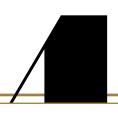
FLOOR DESIGN
Veined Statuario, Graphite Dark
23.23"x23.23"
WALL DESIGN
Veined Statuario, Graphite Dark
11.61"x23.23"
COUNTER SHOP
Veined Statuario - 11.61"x23.23"



Q

The quality of the porcelain stoneware for floors, walls and special uses comes from the total marble effect.

REFINEDLY



TIMELESS E L E G A N C E

ide and deep veining creates a composite atmosphere augmenting the natural effect of marble and maintaining a timeless elegance. The qualities of the porcelain stoneware guarantee technical performance and durability, with a look that is always new and brilliant.

PROJECT

FLOOR DESIGN
Veined Statuario - 23.23"x23.23"
Graphite Dark Border - 1.88"x23.23"
Veined Statuario Dot - 1.88"x1.88"
WALL DESIGN

Veined Statuario - 11.61"x23.23" Graphite Dark - 11.61"x23.23"

DESK COUNTER
Graphite Dark Mosaic D - 11.61"x11.61"





FLOOR DESIGN

Veined Statuario - 23.23"x23.23"

Graphite Dark Border - 1.88"x23.23" Veined Statuario Dot - 1.88"x1.88"

WALL DESIGN

Veined Statuario - 11.61"x23.23"

Graphite Dark - 11.61"x23.23"



The Charme Lux collection offers an infinitely appealing look for contemporary floors and walls.

PRECIOUSLY

S U G G E S T I V E



LUX FINISH



FADING RESISTANT

stable chromatically over time



DOESN'T BEND

hard and compact



ECO-FRIENDLY AND SAFE



PET FRIENDLY

dog and cat nails proof



RESISTANT TO FROST

snow and ice proof



FLOOR HEAT FRIENDLY

О



RESISTANT TO ACID



EASY TO KEEP CLEAN



NO VOC

volatile organic compound



WATER PROOF

doesn't absorbe



FIRE PROOF

doesn't burn or smoke

LUX FINISH

LUX FINISH

CALACATTA GOLD LUX



Available sizes



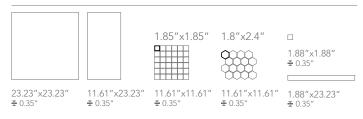
Color shading



FRAPPUCCINO LUX



Available sizes



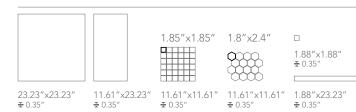
Color shading



VEINED STATUARIO LUX



Available sizes



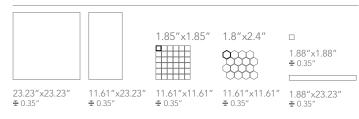
Color shading



GRAPHITE DARK LUX



Available sizes



Color shading



The color of tiles printed in this catalogue may differ from actual tiles. Tile color reproductions in this catalogue are representative only. Slight tone and shade variations are inherent in porcelain tiles. Before selecting a color, we recommend that you contact your local representative, who will provide you with a sample piece of the requested tile.

This porcelain tile product is manufactured with a V2 shade variation. Remember that the amount of color as well as the texture of each piece may vary from tile to tile. Inspect the product immediately upon delivery and select tiles from many boxes during installation to minimize and blend any possible color difference.

Color Shading







MODERATE VARIATION SUBSTANTIAL VARIATION

LUX FINISH



Calacatta Gold Lux Mosaic A 1.85"x1.85" 11.61"x11.61"



Calacatta Gold Lux Mosaic D 1.8"x2.4" 11.61"x11.61"



Frappuccino Lux Mosaic A 1.85"x1.85" 11.61"x11.61"



Frappuccino Lux Mosaic D 1.8"x2.4" 11.61"x11.61"



Graphite Dark Lux Mosaic A 1.85"x1.85" 11.61"x11.61"

Graphite Dark Lux

Mosaic D 1.8"x2.4"

11.61"x11.61"



Veined Statuario Lux Mosaic A 1.85"x1.85" 11.61"x11.61"



Veined Statuario Lux Mosaic D 1.8"x2.4" 11.61"x11.61"



1.8"x2.4"

11.61"x11.61" ₹ 0.35"/9 mm

DECOR RANGE

LUX FINISH

Calacatta Gold Lux Border 1.88"x23.23"

Frappuccino Lux

1.88"x23.23"

Border

- M - APP - M

Dot 1.88"x1.88"



1.88"x1.88"

Calacatta Gold Lux

Graphite Dark Lux Border 1.88"x23.23"



Graphite Dark Lux Dot 1.88"x1.88"

Veined Statuario Lux Dot 1.88"x1.88"

	COVE BASE Matt	BULLNOSE Matt	DECORATIVE ACCENT BIG Glazed	DECORATIVE ACCENT SMALL Glazed
	6"x12"	3"x24"	1.8"x24"	1.2"×24"
	O XIZ	3 X24	1.0 X24	1.2 X24
CALACATTA GOLD	•	•	•	•
FRAPPUCCINO	•	•	•	•
VEINED STATUARIO	•	•	•	•
GRAPHITE DARK	•	•	•	•



23

RECOMMENDED USE

Charme LUX is recommended for indoor floors, walls, countertops, and outdoor walls in light commercial application and residential application. The use of Charme LUX is not recommended for outdoor application or horizontal exterior surfaces. Landmark recommends an offset no greater than 30%, if a staggered pattern is required for tiles of 20" inches or longer.

CARE AND MAINTENANCE

Do not apply any wax or sealer to the product after installation. Regular cleaning is the best way to keep Charme LUX tiles looking good. Use clean, hot water (add household cleaner for more aggressive cleaning). Rinse thoroughly and dry with a soft cloth to prevent water spots. Please visit **Icusa.com**. For further information regarding the care and maintenance of Landmark products.

WARRANTY

Landmark guarantees that its products will meet or exceed the performance specifications set out in ANSI A137.1- 2012 and in the performance specifications section of the Landmark general catalogue. For more information, please visit our website at **lcusa.com**.

The LUX finish is the result of a special mechanical process and can manifest small dots or hollows as well as a non-uniform shine all over the surface. These particularities are to be considered as intrinsic features of the product which give them a more natural appeal.



PHYSICAL PROPERTIES	TEST ASTM	NORTH AMERICAN STANDARD A137.1*	RESULTS
Water absorption *	C373	≤ 0.5%	COMPLY WITH ANSI A137.1
Resistance to freeze/thaw cycling *	C1026	As reported	RESISTANT
Warpage (edge)	C485	Warpage ± 0.4% or ± 0.05 in	COMPLY WITH ANSI A137.1
Warpage (diagonal)	C485	Warpage ± 0.4% or ± 0.07 in	COMPLY WITH ANSI A137.1
Wedging	C502	± 0.25% or ± 0.03 in	COMPLY WITH ANSI A137.1
Chemical resistance	C650	As reported	UNAFFECTED
Breaking strength	C648	250 lbf or greater	COMPLY WITH ANSI A137.1
Thickness	C499	Range: 0.04 in	COMPLY WITH ANSI A137.1

- * Average values referred to our production and related to the matt finish of the product.
- Be sure to use tiles belonging to the same caliber.
- Test results are available on request.
- Landmark tiles can be slippery when wet. We recommend to make sure that the surface is always dry.
- The information provided can be subject to change. Please refer to lcusa.com for the latest, most accurate and up-to-date information.













Landmark Ceramics - UST, Inc. 1427 N. Main Street Mount Pleasant, TN 38474

Tel. 931.325.5700

LEARN MORE ABOUT

